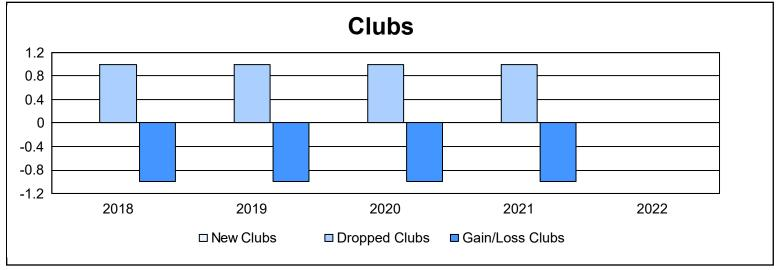
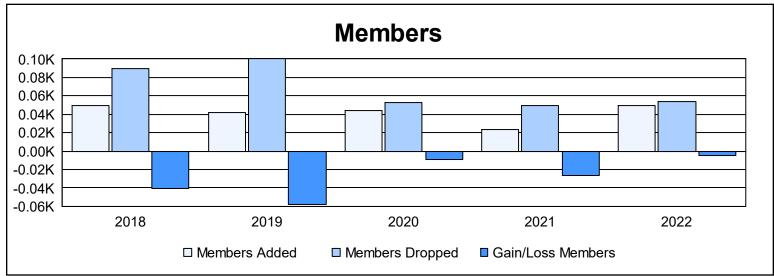
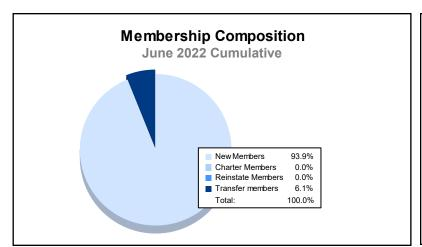
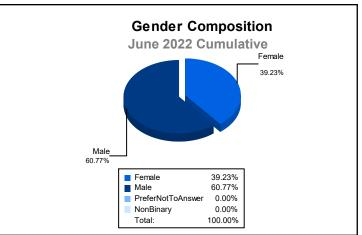
District 40 S As of June 2022 Cumulative

Year	New Clubs	Dropped Clubs	Gain/ Loss Clubs	New Members	Charter Members	Reinstate Members	Transfer Members	Total Member Added	Total Members Dropped	Gain/ Loss Members
2017-2018	0	1	-1	45	1	0	3	49	90	-41
2018-2019	0	1	-1	35	1	3	3	42	100	-58
2019-2020	0	1	-1	37	0	7	0	44	53	-9
2020-2021	0	1	-1	19	0	1	3	23	49	-26
2021-2022	0	0	0	46	0	0	3	49	54	-5
Average	0	1	-1	36	0	2	2	41	69	-28









MBR0065 Page 2 of 2 4/10/2023 8:11:58AM